



# Microbiology Risk Assessment: tools and applications

## Judith Fernandez-Piquer

Microbiology Safety Scientist

JUDITH.FERNANDEZ-PIQUER@UNILEVER.COM

#### **Outline**

- Microbiology Risk Assessment (MRA) general principles
- MRA types
- MRA structure
- Resources and tools for each MRA element
- Other general tools and resources for MRA
- Take home messages

### **MRA General Principles**

- Science-based
- Functional separation between Risk Assessment and Risk Management
- Structured approach
- Clear state of purpose: why we do it and what we want from it
- Transparent
- Identification of constraints: cost, time, resources
- Determination of uncertainty
- Quality and precise data
- Reviewed and updated to include relevant information as it becomes available
- Includes microbial dynamics in food

#### **Outline**

- Microbiology Risk Assessment (MRA) general principles
- MRA types
- MRA structure
- Resources and tools for each MRA element
- Other general tools and resources for MRA
- Take home messages

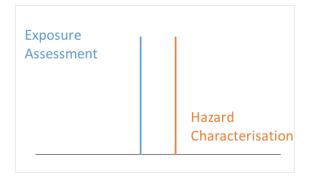
Data /resources

#### **MRA types**

As long as it facilitates the selection of risk management options, it can be:

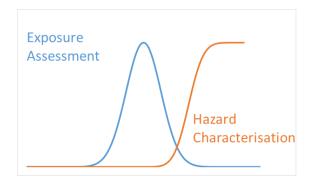
- Qualitative MRA: less time consuming, easier to understand by large audience
- Comparative or risk ranking MRA
- Quantitative MRA: depends on the availability of data, requires mathematical training

### **Quantitative MRA**



#### Deterministic

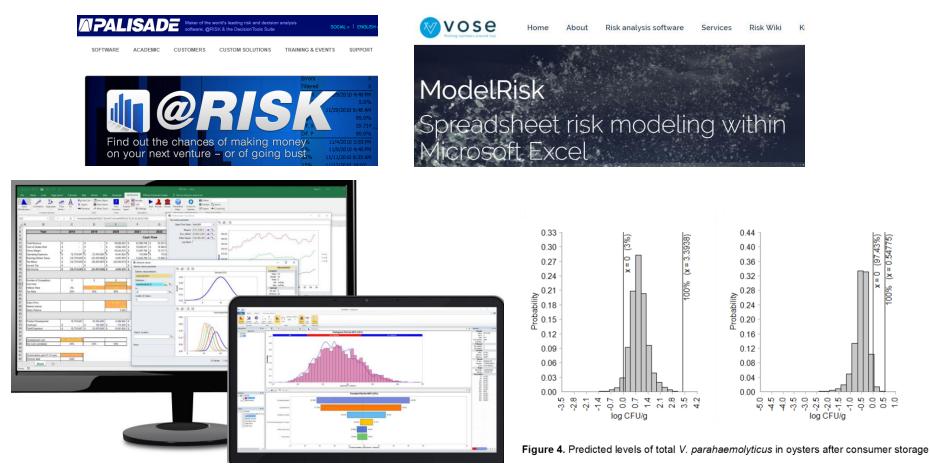
Uses single-point estimate value (e.g. worst case-scenario or an average/mean value)



#### **Probabilistic**

Uses probability distributions to characterise randomness, variability and uncertainty

### Software tools for probabilistic modelling



in the long supply chain, in summer (left) and winter (right).

#### **Outline**

- Microbiology Risk Assessment (MRA) general principles
- MRA types
- MRA structure
- Resources and tools for each MRA element
- Other general tools and resources for MRA
- Take home messages

#### **MRA Structure**

Hazard Identification: identification of the microorganism/ toxin

Hazard Characterisation: evaluation of the nature of the adverse health effect

Exposure Assessment: human exposure to the microorganism/ toxin

Risk Characterisation: risk estimation

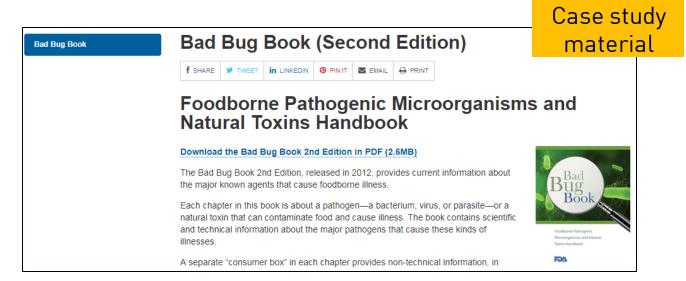
#### **Outline**

- Microbiology Risk Assessment (MRA) general principles
- MRA types
- MRA structure
- Resources and tools for each MRA element
- Other general tools and resources for MRA
- Take home messages

### Hazard ID: resources

Identification of biological and chemical agents capable of causing adverse health effects and which may be present in a particular food

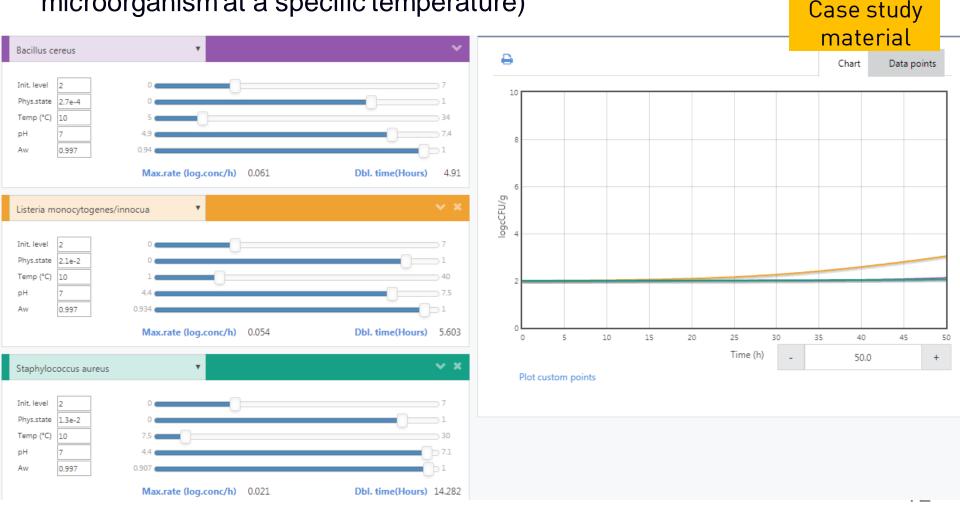
Foodborne pathogen information sources: published literature, epidemiological studies, foodborne disease reports, surveillance and outbreak investigations



https://www.fda.gov/Food/FoodbornelllnessContaminants/CausesOfIllnessBadBugBook/

# Hazard ID: use of predictive microbiology tools (example ComBase)

Identification of relevant hazards (e.g. identify the fastest growing microorganism at a specific temperature)



# Hazard ID: use of risk ranking tools (example Risk Ranger)

Identification of relevant hazards (e.g. identify the microorganism that can cause a higher risk)

- Susceptibility and severity
- Probability of exposure to food
- Probability of food containing an infectious dose

material **Risk Ranger** Susceptibility and severity Probability of food containing an infectious dos Hazard severity Probablity of Contamination of Raw Product per Serving MINOR hazard p RARE (1 in a 1000) How susceptible is the population of interest Effect of Processing The process USUALLY ELIMINATES hazards (99% of ca Is there potential for recontamination after processing Probability of exposure to food How effective is the post-processing control system Frequency of Consumption NOT RELEVANT - level of risk agent does not Monthly Post-processing contamination increase level Proportion of Consuming Population Very few (5%) Effect of preparation before eating Size of Consuming Population Meal Preparation USUALLY ELIMINATES hazards (99% of case 491000 0 Risk ranking 100 Risk ranking 100

Can provide with relative risk estimates for different products, pathogens and processing combinations

#### Hazard characterisation: resources

Evaluation of the nature of the adverse health effects, a dose-response assessment should be performed if the data are obtainable


Dose-response information: literature, public health databases, published MRA



http://www.who.int/foodsafety/publications/mra\_3/en/

# Hazard characterisation: models for dose-response

Mathematical modelling of the doseresponse: probability of a specified response from exposure to a specific pathogen (or its toxins) in a specified population as a function of the ingested dose.



Peter F.M. *et al* 2010 **Dose–response modeling of** *Salmonella* using outbreak data, IJFP, V 144, I 2, P 243-249

Factors affecting Dose-response:

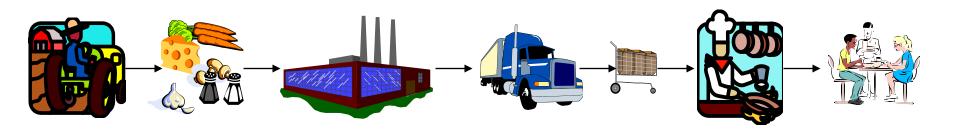
- Microorganism: virulence, persistence
- Host: physiological organs barriers (e.g. stomach pH), age, pregnancy, immunological status
- Food: if they decrease stomach pH or alter microorganism virulence

#### **Exposure assessment: resources**

Estimate of the likelihood of the hazard occurrence in foods at the time of consumption and their level

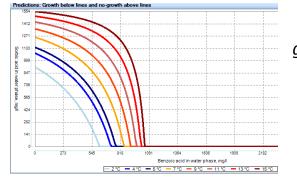
Examples of exposure considerations:

- Frequency of food contamination: season, region
- Patterns of consumption: handling, diet
- Microorganism level in the food over time: processing, packing, distribution and storage

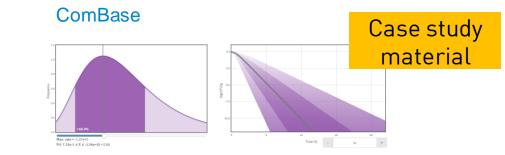


## Exposure assessment: use of predictive microbiology tools for survival on food

#### Food Spoilage and Safety Predictor (FSSP)

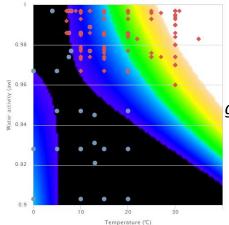


L. monocytogenes growth no growth boundary depending on temperature http://fssp.food.dtu.dk/



*B. cereus* inactivation model http://www.combase.cc

Microbial Responses Viewer (MRV)



Salmonella spp growth no growth boundary depending on temperature and aw http://mrviewer.info/

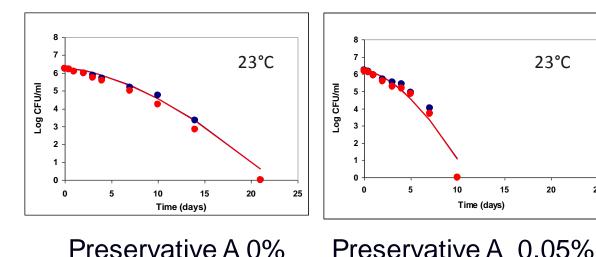
### **Example: assessing a formulation**

Need: mild-taste, less acidic dressings

Product: no thermal processing, preservation system by design

Performance Criteria: 5-log reduction Modelling approach: in-house Weibull model (T, pH, NaCI, acetic acid, preservative A)



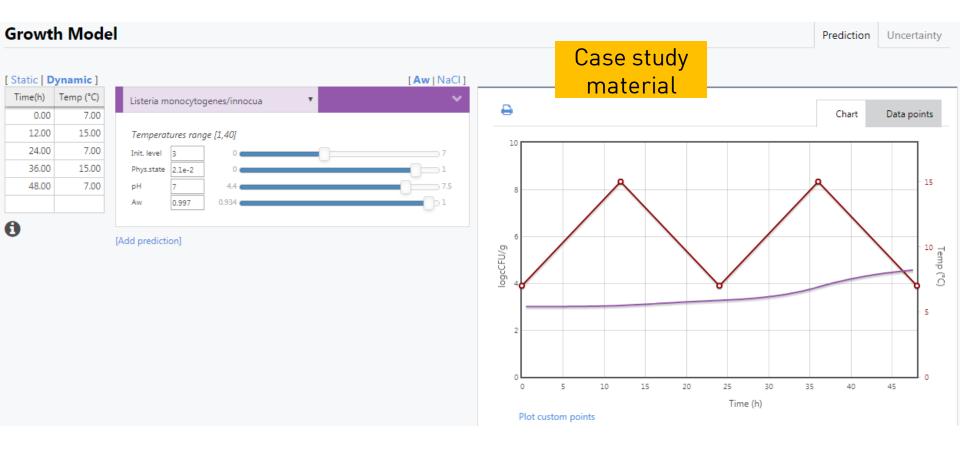




25

## Exposure assessment: use of predictive microbiology for environmental conditions

Determination of dynamic changes in *L. monocytogenes* levels (e.g. temperature)

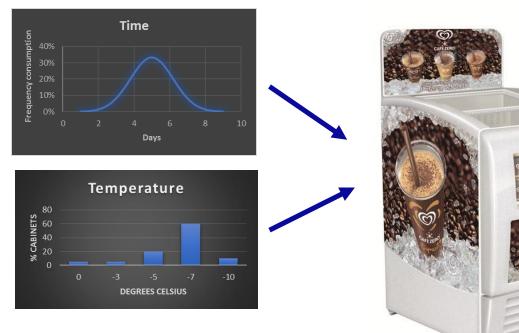


### **Example: assessing storage temperature**

Need: uncertain retail conditions Product: super-chilled dairy-based drinks



Performance Criteria: Probability product exceeding max allowed levels Modelling approach: Stochastic (temperatures and time in cabinet)



\*Fictitious time and temperature profiles for presentation purposes, different to those used in the real assessment

Define temperature limits for our cabinets

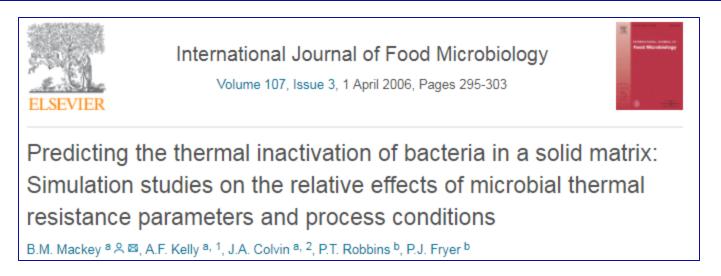
## Exposure assessment: use of food processing models

Integration of the manufacturing process:

Int J Food Microbiol. 2005 May 25;101(2):123-44. Epub 2005 Jan 7.

Development of an integrated model for heat transfer and dynamic growth of Clostridium perfringens during the cooling of cooked boneless ham.

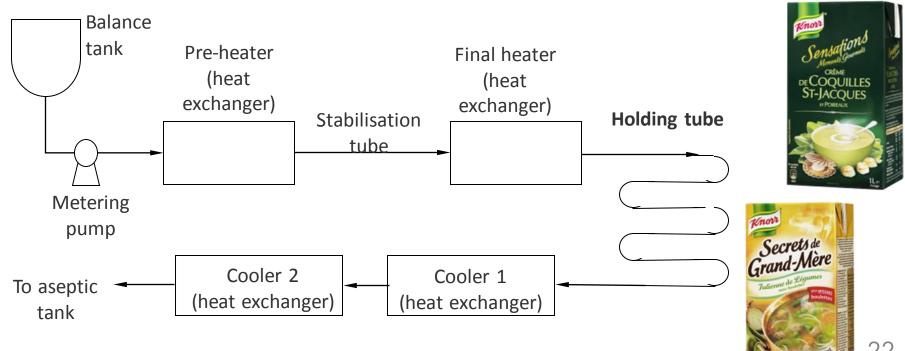
Amézquita A1, Weller CL, Wang L, Thippareddi H, Burson DE.



### **Example: assessing manufacture (1/2)**

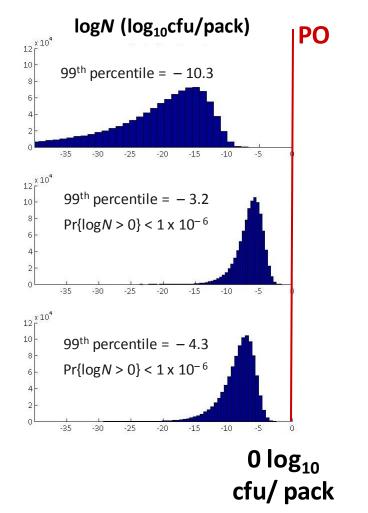
Need: optimise thermal inactivation process (milder heating) Product: UHT soups

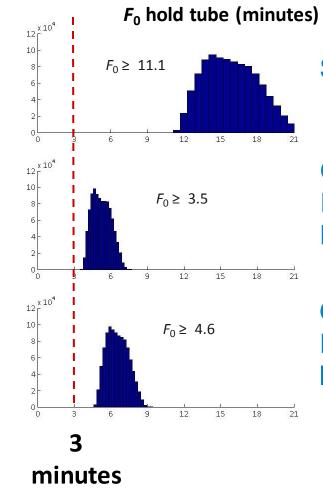
Performance objective: 0 log<sub>10</sub> cfu/ kg Modelling approach: Stochastic, microbial and physical modelling



### Example: assessing manufacture (2/2)

Criteria 1: spoilage spores





Criteria 2: 12D botulinum cook

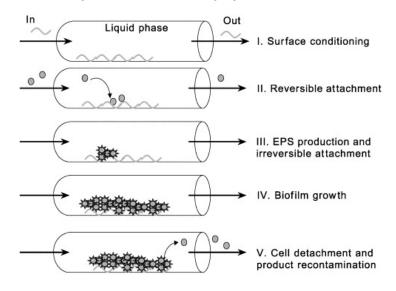
## Standard process

Option 1: Reduction of  $T_{ext}$ heater

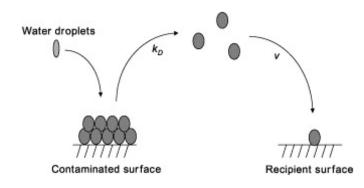
Option 2: Reduction of heater length

## Exposure assessment: use of models for recontamination

Recontamination through equipment: biofilm process in a pipeline



#### Recontamination via the air: removal of bacteria from a surface





International Journal of Food Microbiology Volume 80, Issue 2, 25 January 2003, Pages 117-130



Review

Quantifying recontamination through factory environments—a review

Esther D den Aantrekker Ra Ø, Remko M Boom b, Marcel H Zwietering c, Mick van Schothorst a

## Exposure assessment: use of models for food handling practices

Estimation of the effects of various retail and household practices on the incidence of foodborne illness

Example: FDA Food Handling Practices Model (FHPM)

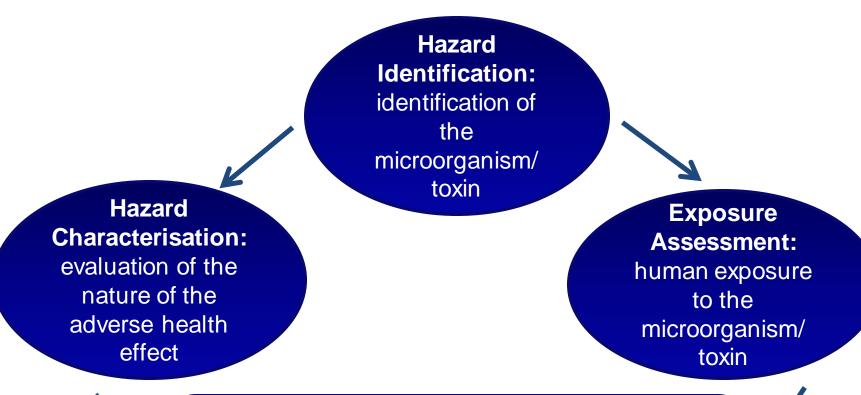
http://foodrisk.org/resources/display/27

FHPM includes four stages: source contamination stage, contamination stage (retail and household channels), pathogen control stage (retail and household channels), and foodborne illness stage (retail and household channels).

#### Modeling the Effects of Food Handling Practices on the Incidence of Foodborne Illness

Final Report Contract No. 223-01-2466, Task Order 1

#### **Risk characterisation**



Combination of hazard ID, hazard characterisation and exposure assessment to determine the probability of occurrence and severity of an adverse health effect

#### **Outline**

- Microbiology Risk Assessment (MRA) general principles
- MRA types
- MRA structure
- Resources and tools for each MRA element
- Other general tools and resources for MRA
- Take home messages

### Other food safety tools

**FDA-iRISK 4.0** is a Web-based risk-assessment tool developed by the U.S. Food and Drug Administration (FDA). It allow users to conduct fully quantitative, fully probabilistic risk assessments, simulate the food chain, up through consumption, and assess the impact of interventions.

## FDA-iRISK<sup>®</sup> 4.0


food-safety modeling tool



- predicts effectiveness of interventions at any step of food-supply chain, from farm to consumer
- calculates public-health outcomes of food-production practices and interventions
- is useful to risk managers and others, for decision-making; e.g., prioritization, resource allocation

link to webinar: https://www.youtube.com/watch?v=4fOEnZRmR8w

#### Where to find published examples of MRA?



http://www.fao.org/food/ food-safetyquality/scientificadvice/jemra/riskassessments/en/

805

#### A Quantitative Assessment of the Risk of Human Salmonellosis Arising from the Consumption of Almonds in the United States: The Impact of Preventive Treatment Levels

SOFIA M. SANTILLANA FARAKOS,1\*† RÉGIS POUILLOT,1† RHOMA JOHNSON,1 JUDITH SPUNGEN,1 INSOOK SON,1 NATHAN ANDERSON,2 AND JANE M. VAN DOREN1

<sup>1</sup>U.S. Food and Drug Administration, Center for Food Safety and Applied Nutrition, College Park, Maryland 20740; and <sup>2</sup>U.S. Food and Drug Administration, Center for Food Safety and Applied Nutrition, Bedford Park, Illinois 60501, USA

MS 16-403: Received 26 September 2016/Accepted 15 December 2016/Published Online 17 April 2017

The presence of Salmonella on almonds continues to result in product-related outbreaks and recalls in the United States. In this study, the impact of microbial reduction treatment levels (1 to 5 log CFU) on the risk of human salmonellosis from the consumption of almond kernels in the United States was evaluated. An exposure model, including major steps in almond processing, was used to estimate prevalence and levels of contamination of Salmonella on almonds at the point of consumption. A Salmonella dose-response model and consumption data for almonds in the United States were used to assess risk of illness per

https://www.fda.gov/Food/FoodS cienceResearch/RiskSafetyAssess ment/default.htm

### **Tools for specific MRA**

#### JEMRA Risk Assessment for Cronobacter sakazakii in **Powdered Infant Formula**

http://www.fstools.org/esak/RunModel UsingTheMod el.aspx



#### **Risk Assessment for** Cronobacter sakazakii in Powdered Infant Formula



Use of the model consists of 5 steps, these steps are:

Step 1: Define the concentration of C. sakazakii in the powder and specify any sampling plans

- Step 2: Define the Reconstitution Temperature
- Step 3: Specify Handling and Preparation Scenarios
- Step 4: Set the Baseline
- Step 5: Run the Model & Obtain Results

#### Step 1: Define the Concentration of C. sakazakii in the Powder and Specify any Sampling Plans

In Step 1 the contamination level of C. sakazakii in the powdered infant formula must be specified. The mean concentration of C. sakazakii (in log CFU per gram) and the standard deviation in the concentration, both within a single lot of powder, and between different lots of powder (in log CFU per gram) is required.

World Health

Organization

**Food and Agriculture** 

Organization of the

**United Nations** 

In addition, any sampling plan that is to be explored is entered here. The sampling plan is specified in terms of the number of samples tested from a single lot, and the mass of each sample (in grams). Up to 4 sampling plans can be compared (in addition to "no plan").

Changes in risk can be explored for the sampling plans and preparation and handling scenarios in isolation or combination. If only sampling plans are to be explored, then go straight to Step 5 (and go straight to "Run the Model and Obtain Results"), and do not enter anything on the pages after "Define Concentration and Sampling Plans". On the results page ignore the results relating to preparation and handling as there is always a default preparation and handling scenario built into the system.

If no sampling plans are to be considered then it is not necessary to enter any plans in the user interface: simply go to Step 2. The model will use the default setting of "No Plan". This option is always present for sampling plans.

#### **JEMRA Risk Management Tool for** the Control of Campylobacter and Salmonella in Chicken Meat http://tools.fstools.org/poultryRMTool/

Risk Management Tool for the Control of Campylobacter and Salmonella in Chicken Meat

> (Version 1.0) English 🔻

Home | Process Flow List | Tutorial | User Guide | Documents | Send Comments | Login

#### Welcome

This web site provides access to a risk management simulation tool based on the Codex Guidelines for the Control of Campylobacter and Salmonella in Chicken Meat.

The tool can describe the complete production-to-consumption flow path described in the guidelines. These models are referred to as process flows. Users may investigate one or both pathogens and determine which steps to include in the process flow.

The tool is designed to compute the residual risk between a baseline process flow and a process flow applying selected interventions as outlined in the guidelines. The residual risk measure may be used to evaluate the overall effectiveness of the applied interventions.

FAO and WHO would also like to express their appreciation to all those who have contributed to the development of this tool.

Please review the Guidelines, user guide, tutorial, supporting documents and disclaimer before using this tool.

Please login or register.



Microbiological

Disclaimer | Privacy Statement © FAO and WHO, 2009 - 2017



#### Home Model Summary

Estimating Risk Sampling Plans Risk Reduction Pren and Handling The Model Using the Model Prep. and Hand. Guidance Useful Links

Contact Us

#### **Outline**

- Microbiology Risk Assessment (MRA) general principles
- MRA types
- MRA structure
- Resources and tools for each MRA element
- Other general tools and resources for MRA
- Take home messages

### Take home messages:

- MRA needs to be fit-for-purpose and enough to inform risk management, full risk assessment may not be necessary.
- Results may be qualitative, semi-quantitative or quantitative, and they may include outputs from specific modelling tools
- There are many modelling tools that can be used for MRA, they require critical use: suitability to the question being asked and awareness of their limitations.
- MRA is a scientific based approach, needs to be transparent and clearly state all assumptions/uncertainties
- MRA is used by risk managers as a decision tool and it is a guide for policy makers, set public health priorities and define mitigation options.





## **Questions?**

JUDITH.FERNANDEZ-PIQUER@UNILEVER.COM